
# This term we are starting a new topic, The Wizard of Oz





Before we start looking at the story, here are some key words you might hear over the next few weeks...

Kansas Ruby Emerald

Tornado

L. Frank Baum

Use a computer or a tablet to find out what these words mean. We recommend using the search engine Kiddle.



# Tuesday

L.O. To use imaginative description

Listen to the story of the Wizard of Oz. You can find the video on the Year 1 working from home website.



Who is your favourite character and why? Tell someone in your household.

### Tuesday

## L.O. To use imaginative description

Today, we will be concentrating on adjectives (describing words).

- Choose your favourite character from the story.
- Use the silhouette template on the website or, if you're feeling adventurous, make your own silhouette by drawing around someone in your household!
- Fill your silhouette with adjectives to describe that character.





#### Wednesday

#### L.O. To use imaginative description



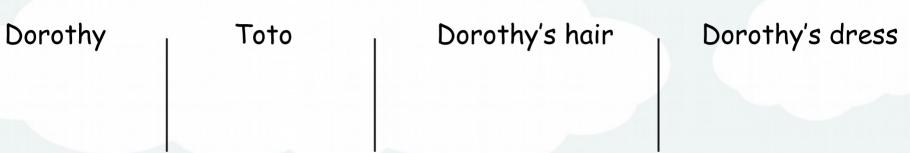
Choose the best adjective you can to fill the gaps. Copy the sentences into your books in your neatest handwriting.

- 1. When Dorothy saw the tornado she felt \_\_\_\_\_\_.
- 2. Dorothy met a \_\_\_\_\_ lion.
- 3. Glinda was a \_\_\_\_\_ witch.
- 4. On the yellow brick road they saw a \_\_\_\_\_, \_\_\_\_ tin man.
- 5. Dorothy walked to the \_\_\_\_\_, \_\_\_ Emerald city.
- 6. The witch wanted Dorothy's \_\_\_\_\_\_, \_\_\_\_ and \_\_\_\_\_ slippers.
  - The wizard was an \_\_\_\_\_ man.

#### Thursday

L.O. To use imaginative description

Sort the words below into the right columns. (Some might go into 2.)







Now you can use your adjectives to write a character description. This is writing that tells you all about a character. Use the example below to help you.

Dorothy is a brave, friendly and happy girl. She has long, plaited hair. She always wears a blue and white dress.

Her brave, little dog Toto has brown, curly fur.




#### L.O. To use imaginative description

- Try and use two adjectives in your sentence.
- You can join your adjectives with the word 'and' or a comma.
- You can even use 3 adjectives! Join the first 2 with a comma and the third with 'and'.
- Remember you capital letters, full stops and finger spaces.
- Take your time and use you neatest writing.

## Friday

#### L.O. To interpret



Today we are going to do a RIC. Use the picture to answer the questions.

Remember to answer in full sentences.



Which characters can you see in the picture?



How is the lion feeling? How do you know?



Why are only some things in the picture the correct colour?

